

22-23 Climate Survey for Campus-based Staff

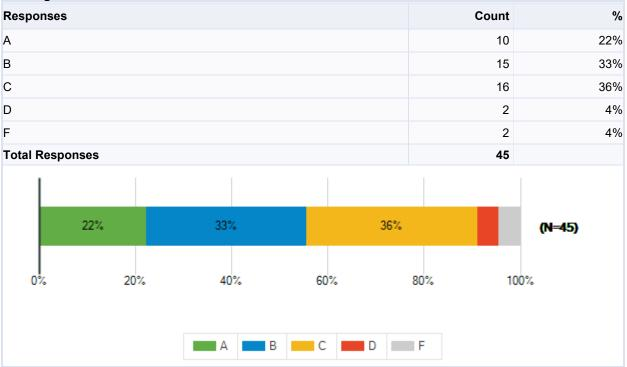
Survey Results

Terry High School

Lamar Consolidated ISD February 1 - 22, 2023



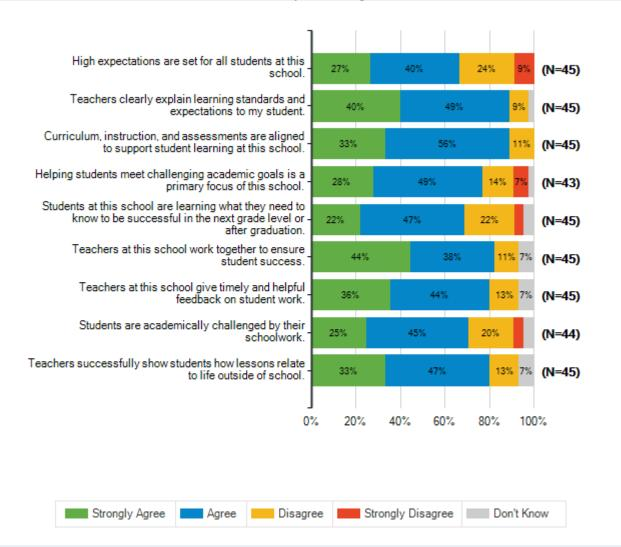
Students receive grades of A, B, C, D or F to report the quality of their work. What grade would you give the overall quality of the education at your school? On this scale, A represents outstanding, C is average and F is failing.



How strongly do you agree or disagree with each of the following statements?

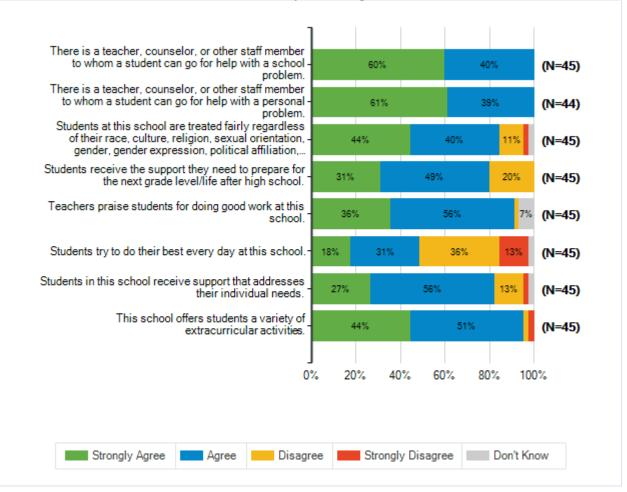
Below are statements about the quality of education your students receive at this school. As you respond, please think about your experiences this school year.

		Strongly Agree	Agree	Disagree	Strongly Disagree	Don't Know	Total Responses
	High expectations are set for	12	18	11	4	0	
(a)	High expectations are set for all students at this school.	27%	40%	24%	9%	0%	45
	Teachers clearly explain	18	22	4	0	1	
(b)	learning standards and expectations to my student.	40%	49%	9%	0%	2%	45
	Curriculum, instruction, and assessments are aligned to	15	25	5	0	0	
(c)	support student learning at this school.	33%	56%	11%	0%	0%	45
	Helping students meet	12	21	6	3	1	
(d)	challenging academic goals is a primary focus of this school.	28%	49%	14%	7%	2%	43
	Students at this school are learning what they need to	10	21	10	2	2	
(e)	know to be successful in the next grade level or after graduation.	22%	47%	22%	4%	4%	45
	Teachers at this school work	20	17	5	0	3	
(f)	together to ensure student success.	44%	38%	11%	0%	7%	45
	Teachers at this school give	16	20	6	0	3	
(g)	timely and helpful feedback on student work.	36%	44%	13%	0%	7%	45
	Students are academically	11	20	9	2	2	
(h)	challenged by their schoolwork.	25%	45%	20%	5%	5%	44
	Teachers successfully show	15	21	6	0	3	
(i)	students how lessons relate to life outside of school.	33%	47%	13%	0%	7%	45

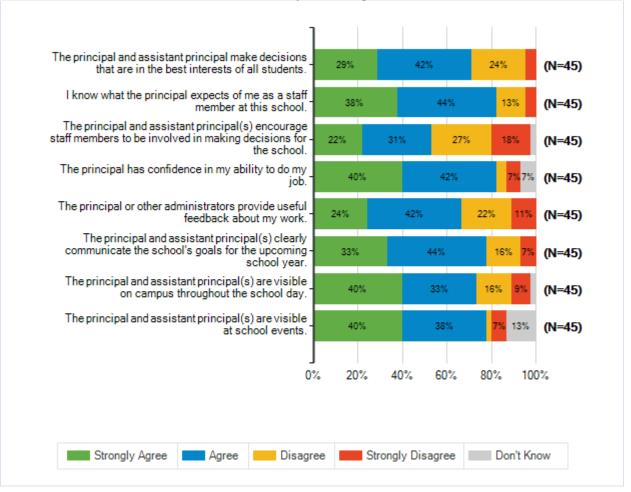


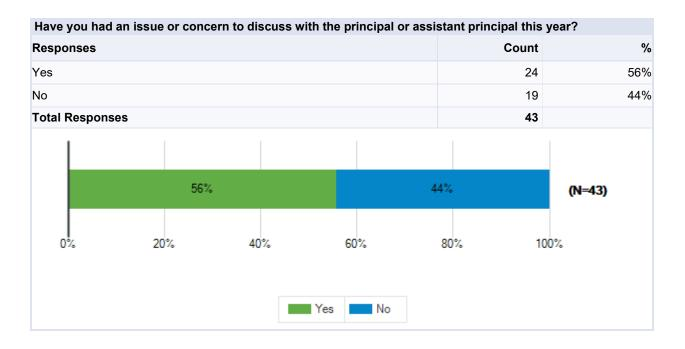
How strongly do you agree or disagree with each of the following statements?

		Strongly Agree	Agree	Disagree	Strongly Disagree	Don't Know	Total Responses
	There is a teacher, counselor, or other staff member to		18	0	0	0	-
(a)	whom a student can go for help with a school problem.	60%	40%	0%	0%	0%	45
	There is a teacher, counselor, or other staff member to	27	17	0	0	0	
(b)	whom a student can go for help with a personal problem.	61%	39%	0%	0%	0%	44
	Students at this school are treated fairly regardless of their race, culture, religion,	20	18	5	1	1	
(c)	sexual orientation, gender, gender expression, political affiliation, physical appearance or ability.	44%	40%	11%	2%	2%	45
	Students receive the support they need to prepare for the	14	22	9	0	0	
(d)	next grade level/life after high school.	31%	49%	20%	0%	0%	45
	Teachers praise students for	16	25	1	0	3	
(e)	doing good work at this school.	36%	56%	2%	0%	7%	45
	Studente truite de their heet	8	14	16	6	1	
(f)	Students try to do their best every day at this school.	18%	31%	36%	13%	2%	45
	Students in this school receive support that	12	25	6	1	1	
(g)	addresses their individual needs.	27%	56%	13%	2%	2%	45
	This school offers students a	20	23	1	1	0	
(h)	variety of extracurricular activities.	44%	51%	2%	2%	0%	45



	periences this school year.	Strongly	Agree	Disagree	Strongly	Don't Know	Total
		Agree	-	•	Disagree		Responses
	The principal and assistant principal make decisions that	13	19	11	2	0	
a)	are in the best interests of all students.	29%	42%	24%	4%	0%	45
	I know what the principal	17	20	6	2	0	
b)	expects of me as a staff member at this school.	38%	44%	13%	4%	0%	45
	The principal and assistant principal(s) encourage staff	10	14	12	8	1	
c)	members to be involved in making decisions for the school.	22%	31%	27%	18%	2%	45
	The wincipal has confidence	18	19	2	3	3	
d)	The principal has confidence in my ability to do my job.	40%	42%	4%	7%	7%	45
	The principal or other	11	19	10	5	0	
e)	administrators provide useful feedback about my work.	24%	42%	22%	11%	0%	45
	The principal and assistant principal(s) clearly	15	20	7	3	0	
(f)	communicate the school's goals for the upcoming school year.	33%	44%	16%	7%	0%	45
	The principal and assistant	18	15	7	4	1	
g)	principal(s) are visible on campus throughout the school day.	40%	33%	16%	9%	2%	45
	The principal and assistant	18	17	1	3	6	
h)	principal(s) are visible at school events.	40%	38%	2%	7%	13%	45





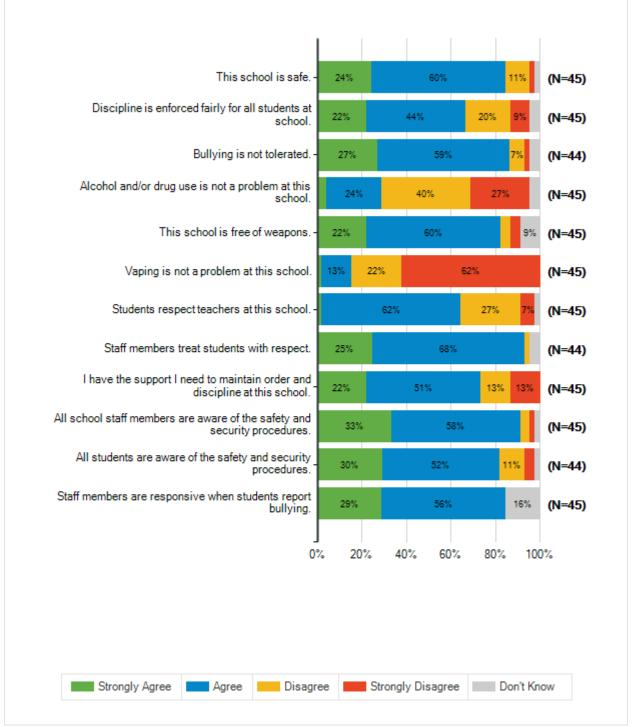
	ıbsp nen you have had an issue o	r concern to	discuss wit	th a school ad	ministrator			
		Strongly Agree	Agree	Disagree	Strongly Disagree	Don't Know	Total Responses	
	ha ar cha waa ayailahla ta	6	13	4	1	0		
(a)	he or she was available to talk to you.	25%	54%	17%	4%	0%	24	
	he or she was courteous	6	11	5	2	0		
(b)	and listened to your concerns.	25%	46%	21%	8%	0%	24	
	he or she responded to	6	9	5	4	0		
(c)	your concerns in a professional manner.	25%	38%	21%	17%	0%	24	
		5	6	6	7	0		
(d)	he or she resolved your concerns.	21%	25%	25%	29%	0%	24	
							,	
	he or she wa	as available to	otalk to you	25%	54%	17% ((N=24)	
	he or she was court	eous and liste	ened to your _ concerns.	25%	46%	21% 8% (N=24)	
	he or she respon	ded to your co professio	oncerns in a mal manner.	25%	38%	21% 17% ((N=24)	
	he or sh	e resolved you	ur concerns	21% 25%	25%	29% ((N=24)	
			0%	% 20% 4	40% 60%	80% 100%		
	Strongly Agree	Agree	Disagre	Strong	gly Disagree	Don't Knov	v	

How strongly do you agree or disagree with each of the following statements?

Below are statements related to family engagement. As you respond, please think about your experiences this school year. Strongly Strongly Total Agree Disagree Don't Know Disagree Agree Responses 16 23 2 4 0 I regularly communicate with (a) parents about their child's 45 36% 51% 9% 0% 4% academic achievements. 7 7 2 3 26 Parents support me when (b) addressing an academic 45 16% 16% 4% 7% 58% problem with their child. 8 22 8 1 6 Parents support me when (c) addressing a behavior 45 18% 49% 18% 2% 13% problem with their child. 10 25 5 1 4 Parent input about student (d) learning needs is respected 45 22% 2% 56% 11% 9% and valued at this school. 4 6 15 9 11 Parent input is used to (e) improve instruction at this 45 13% 33% 20% 9% 24% school. I regularly communicate with parents about their 36% 51% (N=45) child's academic achievements. Parents support me when addressing an academic problem 16% 58% 16% (N=45) with their child. Parents support me when addressing a behavior problem 18% 49% 18% 13% (N=45) with their child. Parent input about student learning needs is respected 22% 56% 11% 9% (N=45) and valued at this school. Parent input is used to improve instruction at this 13% 33% 20% 24% (N=45) school. 0% 20% 40% 60% 80% 100% Strongly Agree Strongly Disagree Agree Disagree Don't Know

How strongly do you agree or disagree with each of the following statements? Below are statements related to safety and behavior. As you respond, please think about your experiences

this	s school year.	-				-	•
		Strongly Agree	Agree	Disagree	Strongly Disagree	Don't Know	Total Responses
		11	27	5	1	1	
(a)	This school is safe.	24%	60%	11%	2%	2%	45
	Discipline is enforced fairly for	10	20	9	4	2	
(b)	all students at school.	22%	44%	20%	9%	4%	45
		12	26	3	1	2	
(c)	Bullying is not tolerated.	27%	59%	7%	2%	5%	44
	Alcohol and/or drug use is not	2	11	18	12	2	
(d)	Alcohol and/or drug use is not a problem at this school.	4%	24%	40%	27%	4%	45
	This school is free of	10	27	2	2	4	
(e)	weapons.	22%	60%	4%	4%	9%	45
	Vaping is not a problem at	1	6	10	28	0	
(f)	this school.	2%	13%	22%	62%	0%	45
	Students respect teachers at	1	28	12	3	1	
(g)	this school.	2%	62%	27%	7%	2%	45
	Staff members treat students	11	30	1	0	2	
(h)	with respect.	25%	68%	2%	0%	5%	44
	I have the support I need to	10	23	6	6	0	
(i)	maintain order and discipline at this school.	22%	51%	13%	13%	0%	45
	All school staff members are	15	26	2	1	1	
(j)	aware of the safety and security procedures.	33%	58%	4%	2%	2%	45
	All students are aware of the	13	23	5	2	1	
(k)	safety and security procedures.	30%	52%	11%	5%	2%	44
	Staff members are	13	25	0	0	7	
(I)	responsive when students report bullying.	29%	56%	0%	0%	16%	45



		Strongly Agree	Agree	Disagree	Strongly Disagree	Don't Know	Total Responses
	My instructional materials are	9	28	3	3	2	
a)	My instructional materials are in good condition.	20%	62%	7%	7%	4%	45
	I have the materials I need — such as textbooks, computers	7	22	10	3	2	
c)	and visual aids — to effectively teach my classes.	16%	50%	23%	7%	5%	44
		13	26	4	2	0	
c)	My school is kept clean.	29%	58%	9%	4%	0%	45
	This school is well- maintained, with working air	13	24	5	3	0	
d)	conditioning and heat, adequate lighting, and well- kept grounds.	29%	53%	11%	7%	0%	45
	My instructional materi	_		20%	62%	<mark>7%</mark> 7% (N=45)
	I have the materials I n computers and visual aids			16%	50%	23% 7% (N=44)
		My school is	s kept clean	29%	58%	9% (N=45)
	This school is well-ma conditioning and he	intained, with at, adequate well-ke	n working air lighting, and - ept grounds.	29%	53%	11% <mark>7% (</mark>	N=45)

		Strongly Agree	Agree	Disagree	Strongly Disagree	Don't Know	Total Responses
	Collaboration is encouraged	14	28	2	1	0	
(a)	among teachers and staff at this school.	31%	62%	4%	2%	0%	45
	I feel respected and	12	22	5	4	2	
(b)	supported by the principal and other administrators at this school.	27%	49%	11%	9%	4%	45
	I feel respected and	19	24	1	1	0	
(c)	supported by other teachers at this school.	42%	53%	2%	2%	0%	45
		13	23	4	2	3	
(d)	I enjoy working at this school.	29%	51%	9%	4%	7%	45
		at	this school.	31%	62%	(N=45)
	I feel respected and supp			01.2	02.0		N-43)
	other adn	ninistrators at	this school.	27%	49%	11% 9% (N=45)
	I feel respected and suppo	orted by other	teachers at this school.	42%	53'	% (N=45)
	l enj	oy working at	tthis school	29%	51%	<mark>9%</mark> 7% (N=45)
			I				

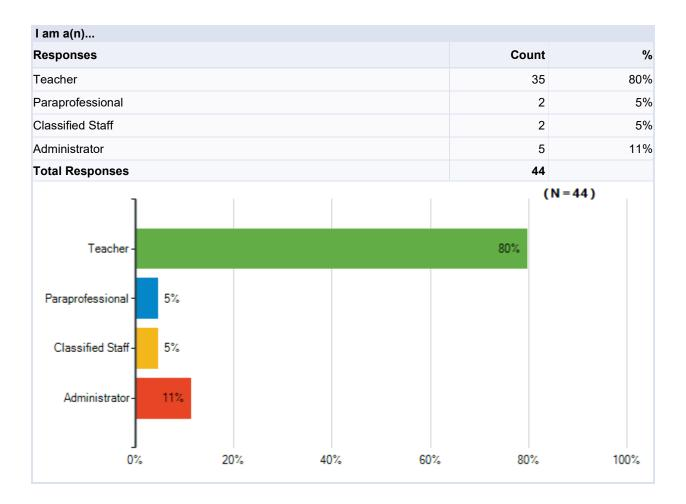
		Strongly Agree	Agree	Disagree	Strongly Disagree	Don't Know	Total Responses
	There is someone I can go to in my department/school to	21	21	3	0	0	
a)	help me with a school problem.	47%	47%	7%	0%	0%	45
	There is someone I can go to	15	22	2	3	3	
b)	in my school/district to help me with a personal problem.	33%	49%	4%	7%	7%	45
	My principal/direct supervisor	11	23	8	3	0	
c)	interacts with me on a regular basis.	24%	51%	18%	7%	0%	45
	My principal/direct supervisor	13	20	7	2	3	
d)	My principal/direct supervisor is available when needed.	29%	44%	16%	4%	7%	45
		19	22	4	0	0	
e)	I ask for help when I need it.	42%	49%	9%	0%	0%	45
	There is someone I can go to to help n	in my departr ne with a scho	ment/school ool problem.	47%	47	% <mark>7%</mark> (N=45)
	There is someone I can go help me	to in my scho with a persor	ol/district to nal problem.	33%	49%	<mark>7%</mark> 7% (N=45)
	My principal/direct supervis		with me on a gular basis.	24%	51%	18% 7% (N=45)
	My principal/direct sup	ervisor is ava	ilable when needed.	29%	44%	16% 7% (N=45)
	l as	sk for help wh	en I need it	42%	49%	9% (N=45)
]				
			0%	20% 4	40% 60%	80% 100%	

How strongly do you agree or disagree with each of the following statements?

Below are additional statements about the professional development you have received throughout your time with Lamar CISD. Strongly Strongly Total Agree Disagree Don't Know Agree Disagree Responses 15 24 2 3 1 LCISD offers quality (a) professional development 45 33% 53% 4% 2% 7% opportunities. I have been provided with 2 professional development 16 25 2 0 (b) opportunities and/or training to meet the current 45 36% 4% 4% 0% 56% requirements and expectations of my job. 2 0 0 19 24 I feel prepared to meet the (c) 45 needs of my students. 42% 4% 0% 53% 0% 14 22 8 1 0 I am provided resources to (d) meet the needs of my 45 31% 49% 2% 0% 18% students. LCISD offers quality professional development 33% 53% (N=45) opportunities. I have been provided with professional development opportunities and/or training to meet the current -36% 56% (N=45) requirements and expectations of my job. I feel prepared to meet the needs of my students. -42% 53% (N=45) I am provided resources to meet the needs of my 31% 18% 49% (N=45) students. 0% 20% 40% 60% 80% 100% Strongly Agree Disagree Strongly Disagree Don't Know Agree

		Strongly Agree	Agree	Disagree	Strongly Disagree	Don't Know	Total Responses
	All students have equitable	12	22	7	3	1	
a)	access and opportunity to succeed.	27%	49%	16%	7%	2%	45
	The district distributes	5	15	13	8	4	
b)	resources equitably to all schools in the district.	11%	33%	29%	18%	9%	45
	The district equitably	8	27	7	1	2	
c)	represents students and families of diverse backgrounds.	18%	60%	16%	2%	4%	45
	The district treats students	6	23	9	2	5	
d)	equitably.	13%	51%	20%	4%	11%	45
	Cumieulum meteriale and	7	23	5	1	9	
e)	Curriculum materials are culturally diverse.	16%	51%	11%	2%	20%	45
	All students have equitable The district distribute	s resources ed	succeed.	27% 1% 33%	49% 29%		N=45) N=45)
	The district equitabl familie		tudents and	18%	60%		N=45)
	The distric	t treats studen	ts equitably	13% 5	1%	20% 11% (N=45)
	Curriculum mate	rials are cultu	ally diverse	16%	51% 1	1% 20% (N=45)
			0%	. 20% 4	0% 60%	80% 100%	

1 2% 0 0% 1 2% 0 0% 1 2%	0 0% 0 0% 0 0% 0 0% 0 0%	4 9% 4 9% 4 9% 4 9% 4 9%	45 45 45 45 45 45
0 0% 1 2% 0 0% 1	0 0% 0 0% 0% 0% 0 0% 0 0% 0 0% 0	4 9% 4 9% 4 9% 4 9% 4	45 45 45
0% 1 2% 0 0% 1	0% 0 0% 0 0% 0%	9% 4 9% 4 9% 4	45 45
1 2% 0 0% 1	0 0% 0 0% 0%	4 9% 4 9% 4	45 45
2% 0 0% 1	0% 0 0% 0	9% 4 9% 4	45
0 0% 1	0 0% 0	4 9% 4	45
0%	0%	9%	
1	0	4	
		_	45
2%	0%	9%	45
38%	51%	s	9% (N=45)
36%	56%	s	9% (N=45)
		_	
36%	53%	s	^{9%} (N=45)
36%	56%	s	9% (N=45)
36%	53%	s	9% (N=45)
20% 4	40% 60%	80%	100%
	36%	36% 53%	36% 53%

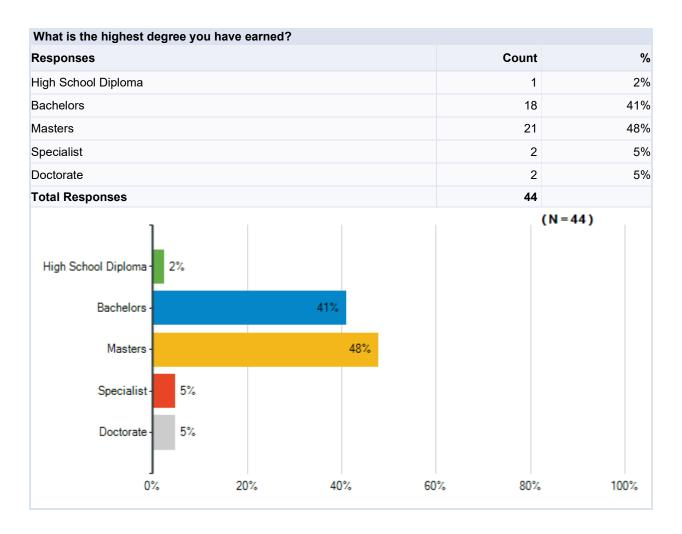


What grade level(s) do you					
Responses				Count	%
Pre-Kindergarten				0	0%
Kindergarten				0	0%
Grade 1				0	0%
Grade 2				0	0%
Grade 3				0	0%
Grade 4				0	0%
Grade 5				0	0%
Grade 6				0	0%
Grade 7				0	0%
Grade 8				0	0%
Grade 9				22	67%
Grade 10			25	76%	
Grade 11				23	70%
Grade 12				24	73%
Total Unique Responses			33		
Total Responses				94	
Pre-Kindergarten - 0% Kindergarten - 0% Grade 1 - 0% Grade 2 - 0% Grade 3 - 0% Grade 4 - 0% Grade 5 - 0% Grade 5 - 0% Grade 6 - 0% Grade 7 - 0% Grade 8 - 0% Grade 9 - Grade 10 - Grade 11 -			67%	(N = 3	3)
Grade 12-			73	%	
1				1	

Note: Multiple answers per participant possible. Percentages added may exceed 100 since a participant may select more than one answer for this question.

Responses	Count	%
Language Arts	8	24%
Mathematics	3	9%
Science	4	129
Social Studies	7	21%
Foreign Languages	1	3%
Art, Music, Other Performing Arts	2	6%
Special Education	3	9%
English Language Learners	1	3%
Physical Education	0	0%
Career/Vocational	7	219
Not Applicable	0	0%
Other (Please specify)	2	6%
Total Unique Responses	33	07
Total Responses	38	
		= 33)
Language Arts 24% Mathematics 9% Science 12% Social Studies 21% Foreign Languages 3% Art, Music, Other Performing Arts 6% Special Education 9% English Language Learners 3% Physical Education 0% Career/Vocational 21% Not Applicable 0% Other (Please specify) 6%		
0% 20% 40%	60% 80%	100%

Note: Multiple answers per participant possible. Percentages added may exceed 100 since a participant may select more than one answer for this question.



How many years have you b	een employed i	n this district?			
Responses				Count	%
Less than 1 year				4	9%
1 to 2 years				7	16%
3 to 5 years				7	16%
6 to 10 years				8	19%
More than 10 years				17	40%
Total Responses				43	
Less than 1 year-9% 1 to 2 years- 3 to 5 years- 6 to 10 years-	16% 16% 19%				
More than 10 years-		40%			
0%	20%	40%	60%	80%	100%

Which of the following best descr	ibes your race	e/ethnicity?				
Responses				Co	ount	C
Asian		0	09			
Native Hawaiian or Pacific Islander		0	09			
Black or African American		6	159			
Multi-Racial		2	59			
Hispanic or Latino		6	159			
White		27	669			
American Indian and Alaska Native		0	09			
Total Responses			41	=41)		
Asian - Native Hawaiian or Pacific Islander - Black or African American- Multi-Racial- Hispanic or Latino- White - American Indian and Alaska Native -	0% 15% 5% 15%			66%		
0	% 20)% 40)%	60%	80%	100%